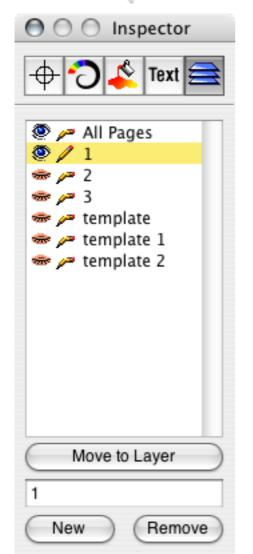
2013-10-17 16:00 Europe/Berlin

Multi Page Example

www.Cenon.info

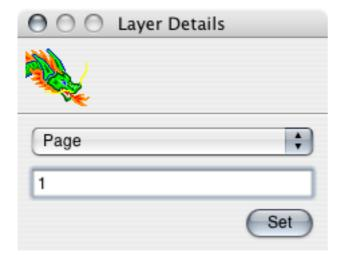


Layer Inspector

"All Pages" is a standard layer, and will appear on all pages.

"1, 2, 3" are pages. If you open the eye of a page, the visible page will close.

"template", "template 1", "template 2" are template layers for all, odd, and even pages. They carry the arrangement of the page numbers (for more see next page).



Layer Details

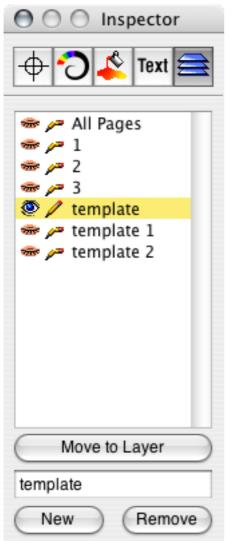
This panel is reached by a double click on the layer within the Inspector.

For pages you have to change the type to "Page".



Multi Page Example

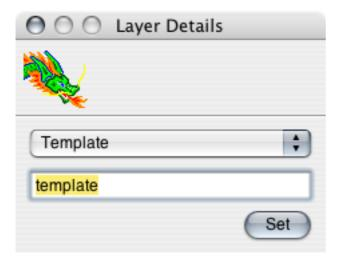
www.Cenon.info



Layer Inspector - Templates

The template layers determine the place and look of the page numbering.

A double click on the layer opens the Layer Details to change the type of the layer.

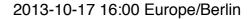


Layer Details - Templates

You can choose between three kinds of template layer:

- Template
- Template Odd
- Template Even


Page 2 of 3





Multi Page Example

www.Cenon.info



Template Layer

On the template layers, you can place Text objects with place holders.

On the left is the place holder for the odd pages. It is a text box with right aligned text.

The placeholders are replaced with the real contents.

#PAGENUM# is replaced with the page

number.

#PAGECNT# is replaced with the number

of pages.

#DATE_%Y-%m# is replaced by the current

> date in the format given between the "_" and the

closing "#".

%Y year %m month %d day %H hour %M minute %S second

time zone hours from UTC %Z

and so on

%Z